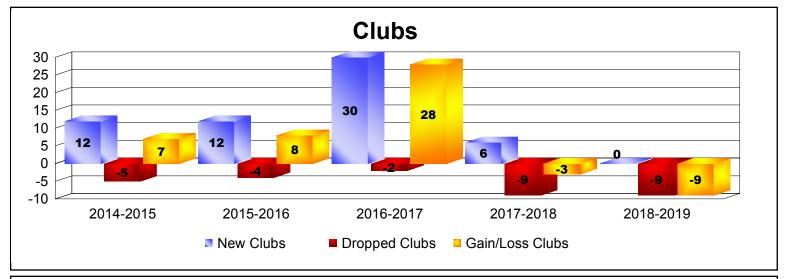
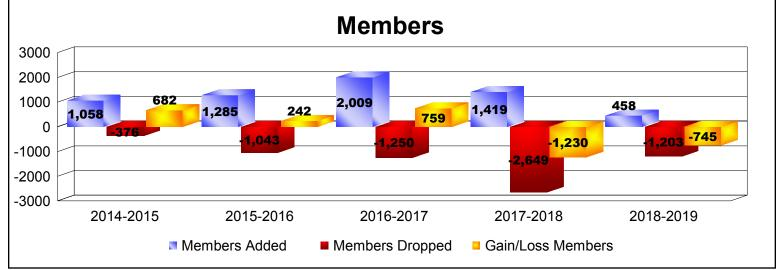
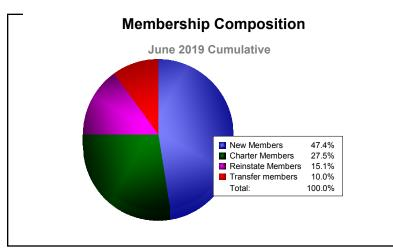
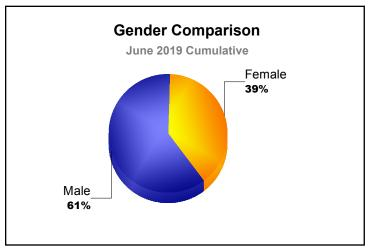
District 382 As of June 2019 Cumulative

Year	New Clubs	Dropped Clubs	Gain/ Loss Clubs	New Members	Charter Members	Reinstate Members	Transfer Members	Total Member Added	Total Members Dropped	Gain/ Loss Members
2014-2015	12	-5	7	526	502	3	27	1058	-376	682
2015-2016	12	-4	8	624	534	113	14	1285	-1043	242
2016-2017	30	-2	28	706	1123	150	30	2009	-1250	759
2017-2018	6	-9	-3	894	322	158	45	1419	-2649	-1230
2018-2019	0	-9	-9	217	126	69	46	458	-1203	-745
Average	12	-6	6	593	521	99	32	1246	-1304	-58









MBR0065 Page 1 of 1 10/3/2019 3:09:42PM